DC/DC Converter E05_LT-1WR3 & F05_LT-1WR3 Series

MORNSUN®

1W isolated DC-DC converter

Fixed input voltage, unregulated dual/single output



FEATURES

- Continuous short-circuit protection
- No-load input current as low as 5mA
- Operating ambient temperature range: -40°C ~ +105°C
- High efficiency up to 85%
- Compact SMD package
- I/O isolation test voltage 3k VDC
- Industry standard pin-out
- IEC62368, UL62368, EN62368 approved

E05_LT-1WR3 & F05_LT-1WR3 series are specially designed for applications where an isolated (two isolated) voltage is required in a distributed power supply system. They are suitable for: pure digital circuits, low frequency analog circuits, relay-driven circuits and data switching circuits.

Selection (Suide					
		Input Voltage (VDC)	Input Voltage (VDC) Output		Full Load	Capacitive
Certification	Part No.	Nominal (Range)	Voltage (VDC)	Current(mA) Max./Min.	Efficiency (%) Min./Typ.	Load(µF) Max.
	E0503LT-1WR3		±3.3	±151/±15	70/74	1200
	E0505LT-1WR3		±5	±100/±10	78/82	1200
	E0509LT-1WR3	5 (4.5-5.5)	±9	±56/±6	79/83	470
	E0512LT-1WR3		±12	±42/±5	79/83	220
	E0515LT-1WR3		±15	±34/±4	79/83	220
	E0524LT-1WR3		±24	±21/±2	81/85	100
UL/CE/CB	F0503LT-1WR3		3.3	303/30	70/74	2400
	F0505LT-1WR3		5	200/20	78/82	2400
	F0509LT-1WR3		9	111/12	79/83	1000
	F0512LT-1WR3		12	84/9	79/83	560
	F0515LT-1WR3		15	67/7	79/83	560
	F0524LT-1WR3		24	42/4	81/85	220

Input Specifications						
Item	Operating Conditions		Min.	Тур.	Max.	Unit
Input Current (full load / no-load)	5VDC input	3.3VDC/5VDC output		270/5	286/10	mA
		9VDC/12VDC output		241/12	254/20	
		15VDC/24VDC output		241/18	254/30	
Reflected Ripple Current*				15		mA
Surge Voltage (1sec. max.)	5VDC input		-0.7		9	VDC
Input Filter				Capaci	ance filter	
Hot Plug				Unav	ailable	

Note: * Reflected ripple current testing method please see DC-DC Converter Application Notes for specific operation.

Output Specifications						
ltem	Operating Conditions	Min.	Тур.	Max.	Unit	
Voltage Accuracy			See	output regula	ation curve(Fig	g. 1)
Line or Deer Johien	Input voltage change:	3.3VDC output			1.5	0/ 10/
Linear Regulation	±1%	Other outputs			1.2	%/%

MORNSUN[®]

MORNSUN GUANGZHOU SCIENCE & TECHNOLOGY CO., LTD.

2019.04.01-A/2 Page 1 of 5

DC/DC Converter E05_LT-1WR3 & F05_LT-1WR3 Series



Short-circuit Protection			Continuous,	self-recovery	,
Temperature Coefficient	Full load		 ±0.02		%/ ℃
		24VDC output	 50	100	mp-p
Ripple & Noise*	10%-100% load	Other outputs	 30	75	- % - mVp-p
		24VDC output	 5	10	
		15VDC output	 6	10	
Loda Regulation		12VDC output	 7	10	
Load Regulation		9VDC output	 8	10	
		5VDC output	 10	15	
		3.3VDC output	 15	20	

Note: * The "parallel cable" method is used for Ripple and Noise test, please refer to DC-DC Converter Application Notes for specific information.

Item	Operating Conditio	ns	Min.	Typ.	Max.	Unit
Isolation	Input-output Electric strength test for 1 minute with a leakage current of 1mA max.		3000			VDC
Insulation Resistance	Input-output resista	nce at 500VDC	1000			MΩ
Isolation Capacitance	Input-output capac	titance at 100kHz/0.1V		20		pF
Operating Temperature	Derating when operating temperature $\ge 100^{\circ}$ C, (see Fig. 2)		-40		105	
Storage Temperature			-55		125	ĉ
Care Tomporature Disc	Ta=25 ℃	3.3VDC output		25		_
Case Temperature Rise		Other outputs		15		
Storage Humidity	Non-condensing				95	%RH
Reflow Soldering Temperature*			Peak temp. over 217°C	≤ 245 °C , max	imum duratio	n time≤60s
Switching Frequency	Full load, nominal input voltage			270		KHz
MTBF	MIL-HDBK-217F@25 ℃		3500			K hours
Moisture Sensitivity Level (MSL)	IPC/JEDEC J-STD-020D.1		Level 1			

Mechanical Specifications					
Case Material	Black plastic; flame-retardant and heat-resistant (UL94-V0)				
Dimensions	15.24 x 11.40 x 7.25 mm				
Weight	1.3g(Тур.)				
Cooling Method	Free air convection				

Electromagnetic Compatibility (EMC)					
Emissions	CE	CISPR32/EN55032 CLASS B (see Fig. 4 for recommended circuit)			
ETTISSIOTIS	RE	CISPR32/EN55032 CLASS B (see Fig. 4 for recommended circuit)			
Immunity	ESD	IEC/EN61000-4-2 Air ±8kV , Contact ±4kV perf. Criteria B			

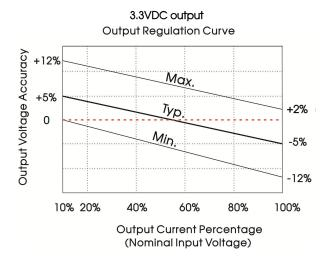
MORNSUN®

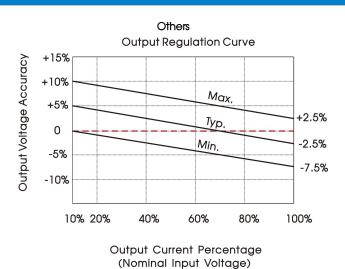
MORNSUN GUANGZHOU SCIENCE & TECHNOLOGY CO., LTD.

2019.04.01-A/2 Page 2 of 5

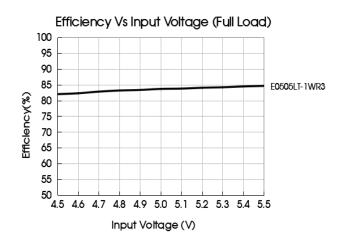
MORNSUN®

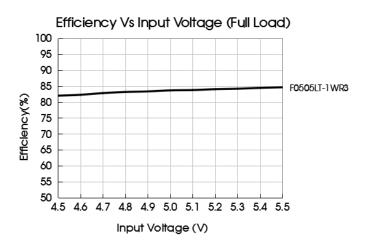
Typical Characteristic Curves



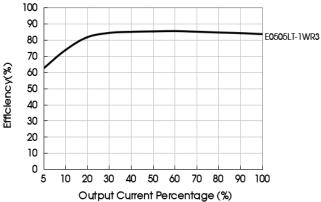


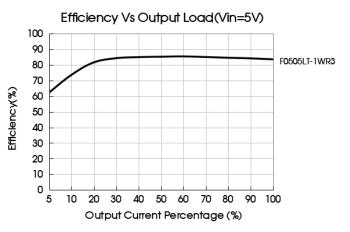






Efficiency Vs Output Load(Vin=5V)



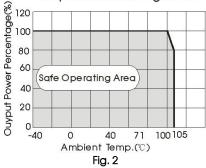


MORNSUN®

MORNSUN GUANGZHOU SCIENCE & TECHNOLOGY CO.,LTD.

2019.04.01-A/2 Page 3 of 5





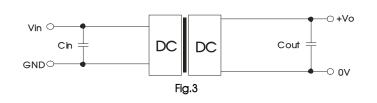
Temperature Derating Curve

Design Reference

1. Typical application circuit

Input and/or output ripple can be further reduced, by connecting a filter capacitor from the input and/or output terminals to ground as shown in Fig.3.

Choosing suitable filter capacitor values is very important for a smooth operation of the modules, particularly to avoid start-up problems caused by capacitor values that are too high. For recommended input and output capacitor values refer to Table 1.



Recommen	ded capacitive	e load value tak	ble (Table 1)
Vin(VDC)	Cin(µF)	Vo (VDC)	Cout(µF)
		3.3/5	10
		9	4.7
5	4.7	12 2.2	
		15	1
		24	0.47

2. EMC (CLASS B) compliance circuit

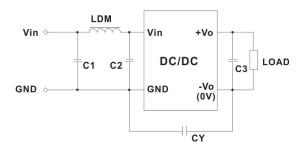


Fig. 4

EMC recommended circuit value table (Table 2)

Output	voltage(VDC)	3.3/5/9	12/15/24			
	C1/C2	4.7µF /25∨	4.7µF /25V			
EMI	СҮ		1nF/4KVDC VISHAY HGZ102MBP TDK CD45-E2GA102M-GKA			
	C3	Refer to the Cout in table 1				
	LDM	6.8µH	6.8µH			

Note: In the case of actual use, the requirements for EMI are high, it is subject to CY.

3. For additional information, please refer to DC-DC converter application notes on <u>www.mornsun-power.com</u>

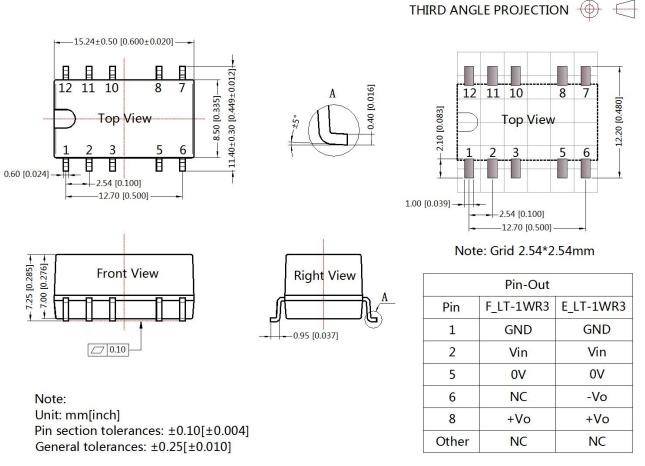
MORNSUN[®]

MORNSUN GUANGZHOU SCIENCE & TECHNOLOGY CO., LTD.

2019.04.01-A/2 Page 4 of 5

MORNSUN®

Dimensions and Recommended Layout



NC: Pin to be isolated from circuitry

Notes:

- 1. For additional information on Product Packaging please refer to <u>www.mornsun-power.com</u>. Tube Packaging bag number: 58210023, Roll Packaging bag number: 58210034;
- 2. If the product is not operated within the required load range, the product performance cannot be guaranteed to comply with all parameters in the datasheet;
- 3. The maximum capacitive load offered were tested at input voltage range and full load;
- 4. Unless otherwise specified, parameters in this datasheet were measured under the conditions of Ta=25°C, humidity<75%RH with nominal input voltage and rated output load;
- 5. All index testing methods in this datasheet are based on our company corporate standards;
- 6. We can provide product customization service, please contact our technicians directly for specific information;
- 7. Products are related to laws and regulations: see "Features" and "EMC";
- 8. Our products shall be classified according to ISO14001 and related environmental laws and regulations, and shall be handled by qualified units.

MORNSUN Guangzhou Science & Technology Co., Ltd.

Address: No. 5, Kehui St. 1, Kehui Development Center, Science Ave., Guangzhou Science City, Huangpu District, Guangzhou, P. R. ChinaTel: 86-20-38601850Fax: 86-20-38601272E-mail: info@mornsun.cnwww.mornsun-power.com

MORNSUN[®]

MORNSUN GUANGZHOU SCIENCE & TECHNOLOGY CO., LTD.

2019.04.01-A/2 Page 5 of 5