3W/5W, AC-DC converter



FEATURES

- Universal 85 264V AC and wide 100 370V DC Input
- ullet Operating ambient temperature range -40°C to +70°C
- High I/O isolation test voltage up to 4000VAC
- Regulated output, Low output ripple & noise
- Output short circuit, over-current, over-voltage protection
- High efficiency, high reliability
- Plastic case meets UL94V-0 flammability
- EMI performance meets CISPR32 / EN55032 CLASS B
- IEC62368, UL62368, EN62368 approval

LDE03/05-20Bxx series is one of Mornsun's compact size power converters. It features universal AC input and at the same time accepts DC input voltage, low power consumption, high efficiency, high reliability and double or reinforced insulation. It offers excellent EMC performance and for extremely harsh EMC environment, we recommend using the application circuit show in Design Reference of this datasheet. The converters meet CISPR32/EN55032, UL62368, EN62368, IEC62368 standards and are widely used in industrial, medical, electricity, instrumentation, telecommunications applications.

Selection G	Guide				
Certification	Part No.*	Output Power	Nominal Output Voltage and Current (Vo/Io)	Efficiency at 230VAC (%) Typ.	Capacitive Load (µF)Max.
	LDE03-20B03	2.3W	3.3V/700mA	66	6000
	LDE03-20B05		5V/600mA	74	6000
	LDE03-20B09		9V/330mA	75	1500
	LDE03-20B12	3W	12V/250mA	77	1500
	LDE03-20B15		15V/200mA	77	1000
LIL (OF (OD	LDE03-20B24		24V/125mA	78	330
UL/CE/CB	LDE05-20B03	3.3W	3.3V/1000mA	68	5000
	LDE05-20B05		5V/1000mA	75	5000
	LDE05-20B09		9V/560mA	77	1200
	LDE05-20B12	5W	12V/420mA	79	1200
	LDE05-20B15		15V/330mA	79	1000
	LDE05-20B24		24V/210mA	81	330
Note: * Use suffix "/	A2S" for chassis and suffi	x "A4S" for DIN-Rail mour	iting.		

Input Specifications						
Item	Operating Cor	nditions	Min.	Тур.	Max.	Unit
Input Voltago Dango	AC input		85		264	VAC
Input Voltage Range	DC input		100	-	370	VDC
Input Frequency			47	-	63	Hz
	LDE02	115VAC			80	mA
	LDE03	230VAC			45	
Input Current	LDE05	115VAC		-	130	
		230VAC			70	
	115VAC			10	_	
Inrush Current	230VAC			20	_	A
Leakage Current	230VAC/50Hz			0.1mA RMS Max.		
Recommended External Input Fuse				1A/250V Slow	-blow required	t
Hot Plug				Unav	ailable	

Item	Operating Cor	nditions	Min.	Тур.	Max.	Unit
0.1.17/11	3.3V output			±3		%
Output Voltage Accuracy	Others			±2		
Line Regulation	Full load			±0.5		76
Load Regulation	0%-100% load			±1		
Ripple & Noise*	20MHz bandwi	idth (peak-to-peak value)		50	100	mV
Temperature Drift Coefficient				±0.02		%/°C
Short Circuit Protection			Hiccup, continuous, self-recovery			
Over a mant Drata ation	LDE03		≥150% lo, self-recovery			
Over-current Protection	LDE05			≥120% lo, self-recovery		
	3.3/5VDC output		≤7.5VDC			
O	9VDC output		≤15VDC			
Over-voltage Protection	12/15VDC output		≤20VDC			
	24VDC output		≤30VDC			
Minimum Load			0	-		%
	I DE03	115VAC input		10		ms
	LDE03	230VAC input		60		
Hold-up Time	LDE05	115VAC input		5		
		230VAC input		50		

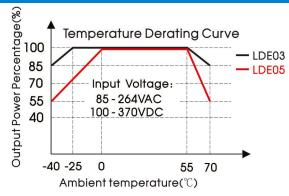
General Spe	cifications						
Item		Operating Conditions		Min.	Тур.	Max.	Unit
Isolation	Input-output	_	Electric Strength Test for 1min. (leakage current<5mA)				VAC
Operating Tempera	ature			-40		+70	°C
Storage Temperatu	ire			-40		+105	
Storage Humidity						95	%RH
Coldoring Tomporg	turo.	Wave-soldering)	260 ± 5°C; time: 5 - 10s			
Soldering Tempera	iure	Manual-welding			360 ± 10°C; time: 3 - 5s		
Switching Frequence	су				100		kHz
		LDE03	-40°C to -25°C	1.0			%/°C
		LDEUS	+55℃ to +70℃	1.0			
Power Derating		LDEGE	-40° to 0°	1.13			
		LDE05	+55℃ to +70℃	3.0			
		LDE05	85 - 100VAC	1.0			%/VAC
Safety Standard				IEC62368/EN	62368/UL62368	3	
Safety Certification				IEC62368/EN	62368/UL62368	3	
Safety Class				CLASS II	CLASS II		
MTBF				MIL-HDBK-217	7F@25°C > 300	,000 h	

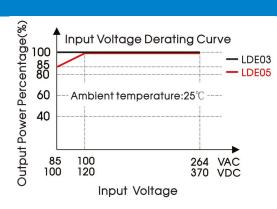
Mechanical Spec	cifications	
Case Material		Black plastic, flame-retardant and heat-resistant (UL94V-0)
	DIP	37.00 x 24.50 x 18.00 mm
Dimensions	A2S chassis mounting	76.00 x 31.50 x 26.80 mm
	A4S Din-Rail mounting	76.00 x 31.50 x 31.40 mm
	DIP	25g(Typ.)
Weight	A2S chassis mounting	47g(Typ.)
A4S Din-Rail mount		69g(Typ.)
Cooling method		Free air convection

MORNSUN®

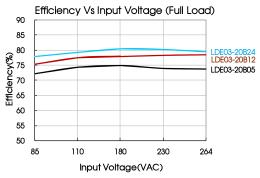
Electron	nagnetic Compat	ibility (EMC)		
	CF.	CISPR32/EN55032	CLASS A	
CE	CE	CISPR32/EN55032	CLASS B (See Fig. 2 for recommended circuit)	
Emissions	, הביים היים היים היים היים היים היים היי	CISPR32/EN55032	CLASS A	
RE	CISPR32/EN55032	CLASS B (See Fig. 2 for recommended circuit)		
	ESD	IEC/EN61000-4-2	Contact ±6 KV/Air ±8 KV	perf. Criteria B
	RS	IEC/EN61000-4-3	10V/m	perf. Criteria A
	FET	IEC/EN61000-4-4	± 2KV (See Fig. 1 for typical application circuit)	perf. Criteria B
	EFT	IEC/EN61000-4-4	± 4KV (See Fig. 2 for recommended circuit)	perf. Criteria B
Immunity		IEC/EN61000-4-5	line to line ±1 KV (See Fig. 1 for typical application circuit)	perf. Criteria B
IIIIIIIIIII	Surge	IEC/EN61000-4-5	line to line ±2 KV/line to ground ±4 KV (See Fig. 2 for recommended circuit)	perf. Criteria B
	CS	IEC/EN61000-4-6	10Vr.m.s	perf. Criteria A
	Voltage dips, short interruptions and voltage variations	IEC/EN61000-4-11	0%,70%	perf. Criteria B

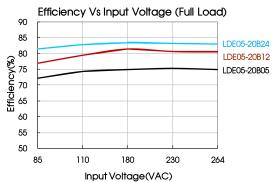
Product Characteristic Curve

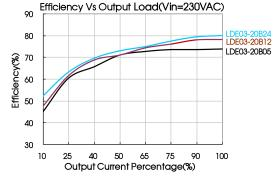


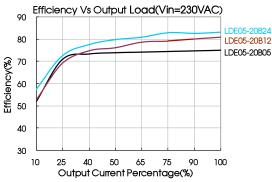


Note: ① With an AC input between 85-100VAC and a DC input between 100-120VDC, the output power must be derated as per temperature derating curves;
② This product is suitable for applications using natural air cooling; for applications in closed environment please consult factory or one of our FAE.









Design Reference

1. Typical application

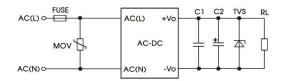


Fig. 1: Typical circuit diagram

Part No.	C1(µF)	C2(µF)	FUSE	MOV	TVS tube
LDE03/05-20B03		150			SMBJ7.0A
LDE03/05-20B05		150	1.4 (0.50) (SMBJ7.0A
LDE03/05-20B09	,	120	1A/250V slow-blow	S14K350	SMBJ12A
LDE03/05-20B12	'	120	required	314K35U	SMBJ20A
LDE03/05-20B15		120	required		SMBJ20A
LDE03/05-20B24] [68			SMBJ30A

Output Filter Components:

We recommend using an electrolytic capacitor with high frequency, and low ESR rating for C2 (refer to manufacture's datasheet). Choose a Capacitor voltage rating with at least 20% margin, in other words not exceeding 80%. C1 is a ceramic capacitor used for filtering high-frequency noise and TVS is a recommended suppressor diode to protect the application in case of a converter failure.

2. EMC compliance recommended circuit

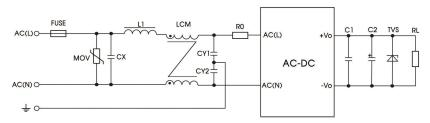
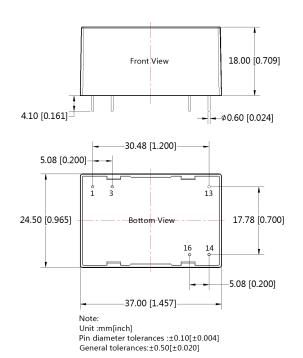


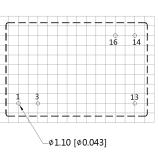
Fig 2: EMC circuit for harsh requirements

Component	Recommended value		
MOV	\$14K350		
CX	0.1µF/275VAC		
L1	330uH/2.0A		
LCM	10mH - 30mH, recommended to use MORNSUN's FL2D-Z5-103		
CY1	1nF/400VAC		
CY2	1nF/400VAC		
FUSE	2A/250V slow-blow required		
RO 33Ω/3W			

3. For additional information please refer to application notes on www.mornsun-power.com

Dimensions and Recommended Layout



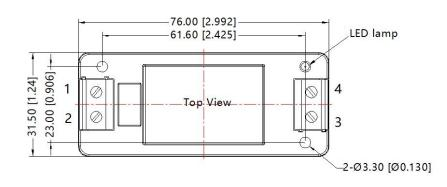


THIRD ANGLE PROJECTION

Note:Grid 2.54*2.54mm

Pin-Out		
Pin	Function	
1	AC(L)	
3	AC(N)	
13	NC	
14	-Vo	
16	+Vo	

A2S Dimensions





Pir	n-Out
Pin	Function
1	AC(N)
2	AC(L)
3	-Vo
4	+Vo

Front View		26.80 [1.055]-
		- 26.
	21.20 [0.835]	

Note:

Unit: mm[inch]

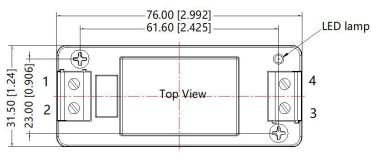
Wire range: 24-12 AWG

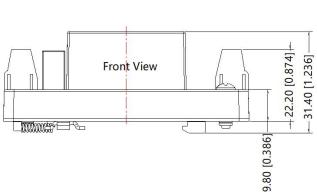
Tightening torque: Max 0.4 N⋅m General tolerances: ±0.50[±0.020]

MORNSUN®

A4S Dimensions







Pi	Pin-Out		
Pin	Function		
1	AC(N)		
2	AC(L)		
3	-Vo		
4	+Vo		

Note: Unit: n

Unit: mm[inch]
Wire range: 24-12 AWG

Tightening torque: Max 0.4 N·m Installed on DIN RAIL TS35 General tolerances: ±1.00[±0.039]

Note:

- 1. For additional information on Product Packaging please refer to www.mornsun-power.com. Packaging bag number: 58220005 (DIP package); 58220022 (A2S/A4S package);
- 1. Unless otherwise specified, parameters in this datasheet were measured under the conditions of Ta=25°C, humidity<75% with nominal input voltage and rated output load;
- 2. All index testing methods in this datasheet are based on our Company's corporate standards;
- 3. We can provide product customization service, please contact our technicians directly for specific information;
- 4. Products are related to laws and regulations: see "Features" and "EMC";
- 5. Our products shall be classified according to ISO14001 and related environmental laws and regulations, and shall be handled by qualified units.

Mornsun Guangzhou Science & Technology Co., Ltd.

Address: No. 5, Kehui St. 1, Kehui Development Center, Science Ave., Guangzhou Science City, Luogang District, Guangzhou, P. R. China Tel: 86-20-38601850 Fax: 86-20-38601272 E-mail:sales@mornsun.cn www.mornsun-power.com

MORNSUN®

MORNSUN GUANGZHOU SCIENCE & TECHNOLOGY CO.,LTD.